# Presentation for Central Level Sanctioning & Monitoring Committee (CSMC)



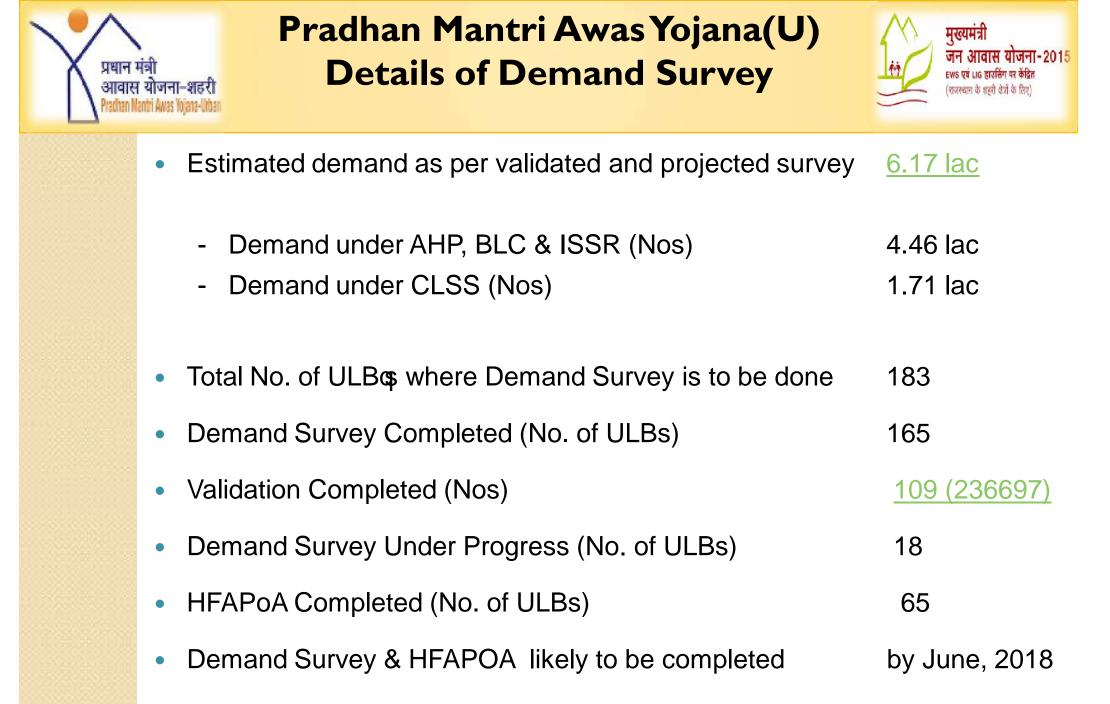
Dated: 30th May, 2018

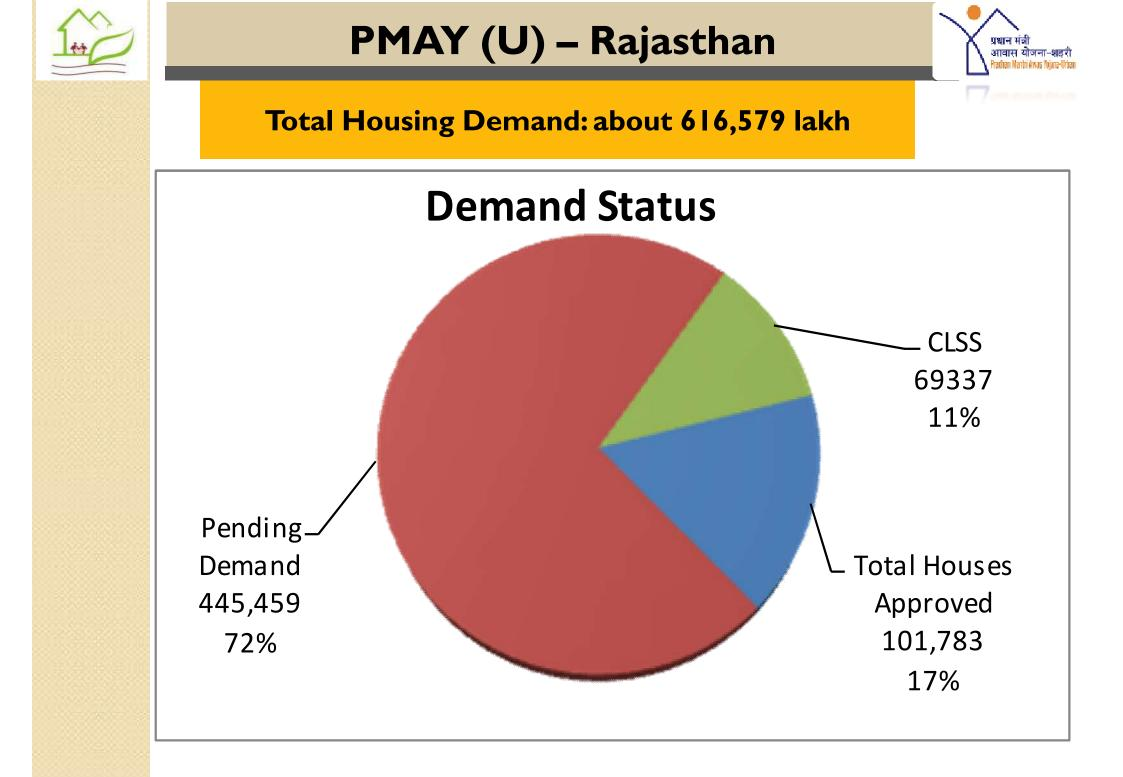
Local Self Government Department Government of Rajasthan





CMJAY- 2015







### Projects Sanctioned by State Level Sanctioning & Monitoring Committee and Central Sanctioning & Monitoring Committee



Projects Sanctioned	80 AHP + 51 BLC	Total 131
Houses Sanctioned	EWS – 81232 LIG – 20551	Total 101783
Houses Started	EWS – 17772 LIG – 8617	<b>Total 26389</b>
projects under progress	AHP-35, BLC-1	Total 36
Projects to be started	AHP-45, BLC-50	Total 95
Tender in process	EWS – 9048, LIG – 496	Total projects 19

### **PROGRESS OF PMAY (U)**

			Central Assistance (in Cr.)			Houses (Nos)		
CSMC No.	CSMC Date	Component	Sanctioned 1 <sup>st</sup> installment	Release	Balance	Sanctioned	Taken up	Remarks
3rd	18 Nov 15	AHP (13)	37.53	37.53	-	6255	5623	12 project started , 1 project (Pushkar) not started (ULB) Land available developer finalised, registration completed, lottery draw yet to open work started soon.
6 <sup>th</sup>	18 Feb 16	AHP (10)	36.31	36.31	-	6052	1876	6 Projects not started (Chaksu, Kapren, kaithoon, lakheri, Jahazpur, Keshoraipatan) (ULB), land available, developer finalised, except Jahazpur.
12 <sup>th</sup>	31 Aug 16	AHP (2)	5.40	5.40	-	900	900	Work Started

### **PROGRESS OF PMAY (U)**

			Central Assistance (in Cr.)			Houses (Nos)		
CSMC No.	CSMC Date	Component	Sanctioned 1 <sup>st</sup> installment		Balance	Sanctioned	Taken up	Remarks
15 <sup>th</sup>	22 Nov 16	AHP (3)	768	768	-	1280	1040	2 Projects started , 1 Project Chittorgarh not Started (UIT)
22 <sup>nd</sup>	29 May 17	AHP (9)	37.25	37.25	-	6208	3648	2 Project of Jodpur (Lohri Pandit) (JoDA) and 1 Project - Bhiwari (BIDA) not stared
<b>27</b> <sup>th</sup>	30 Oct 17	AHP (6)	33.22	33.22	-	5536	2560	1 Project - Barli Jodhpur (JoDa) and 1 Project Beawar (ULB) not Started

### **PROGRESS OF PMAY (U)**

CSMC CSMC		Component	Central Assistance (in Cr.)		Houses (Nos)			
No.	Date	component	Sanctioned 1 <sup>st</sup> installment	Release	Balance	Sanctioned	Taken up	Remarks
32 <sup>nd</sup>	26 Mar 18	AHP (37)	100.85	-	100.85	16808	2080	5 Projects (Kota,Bikaner, Udaipur, Khetri, Bundi) work started, NIT floated for 9 Projects by JDA and for NIT floated 5 projects out of 9 projects by RHB
		BLC (50)	228.08	-	228.08	38013	-	
Total (AHP-80)		258.23	157.39	100.85	43039	17772	35 projects started out of 80	
1	Total (BLC-51)		229.16	1.08	228.08	38193	45	-
Tot	al (131 Pr	ojects)	487.39	158.47	328.93	81232		



### Road Map for PMAY (U)



		Deutieuleus	Name of Vertical						
/	S.N	Particulars	AHP	BLC	ISSR	CLSS	TOTAL		
	1.	April-June 2018	10500	40000	0	25040	75540		
	2.	July-Sep 2018	20000	30000	5000	25040	80040		
	3.	Oct-Dec 2018	5400	5000	0	5040	15440		
	4.	Jan- March 2019	110531	17115	24786	25050	177482		
	5.	April-June 2019	45000	20000	10000	20000	95000		
		Total	191431	112115	39786	100170	443502		

# New Proposals for Beneficiary Lad Construction (BLC) New and Enhancement



# **Proposals for BLC (New)**



Approval of 30 Nos BLC projects under "Beneficiary Led Individual House Construction (BLC) New" vertical of PMAY (U) at various cities in the State of Rajasthan:-

S.N.	Name of City	No. of EWS Houses	Total Project Cost (in Lacs)	Central Assistance (Rs. 1.5 Lacs per House )
1	Kota	455	1941.17	682.50
2	Sawaimadhopur	22	95.70	33.00
3	Dausa	47	204.45	70.50
4	Raisingh Nagar	47	204.45	70.50
5	Sangaria	114	495.90	171.00
6	Sadul Sahar	23	100.05	34.50
7	Gajsinghpur	73	317.55	109.50

Average House Cost: 4.34 Lakh

S.N.	Name of City	No. of EWS Houses	Total Project Cost (in Lacs)	Central Assistance (Rs. 1.5 Lacs per House )
8	Anupgarh	18	78.30	27.00
9	Kesharisinghpur	67	291.45	100.50
10	Karanpur	7	30.45	10.50
11	Fatehnagar	16	69.60	24.00
12	Choti Sadri	44	191.40	66.00
13	Karoli	21	91.35	31.50
14	Aklera	94	408.90	141.00
15	Antah	564	2453.40	846.00
16	Bhawani Mandi	68	295.80	102.00
17	Chhabra	1296	5637.60	1944.00
18	Indragarh	170	739.50	255.00
19	Kaithoon	270	1174.50	405.00
20	Kapren	655	2849.25	982.50

S.N.	Name of City	No. of EWS Houses	Total Project Cost (in Lacs)	Central Assistance (Rs. 1.5 Lacs per House )
21	Keshoraipatan	40	174.00	60.00
22	Lakheri	247	1074.45	370.50
23	Mangrole	1254	5454.90	1881.00
24	Nainwa	369	1605.15	553.50
25	Pirawa	110	478.50	165.00
26 Ramganj mandi		292	1270.20	438.00
27	Sangod	76	330.60	114.00
28	Deoli	20	87.00	30.00
29	Jahazpur	5	21.75	7.50
30	Mundwa	18	78.30	27.00
	Total	6502	28245.62	9753.00



# **Proposal for BLC (Enhancement)**



Approval of 3 Nos BLC projects under "Beneficiary Led Individual House Construction (BLC) Enhancement" vertical of PMAY (U) at various cities in the State of Rajasthan

S.N.	Name of City	No. of EWS Houses	Total Project Cost (in Lacs)	Central Assistance (Max up to Rs. 1.5 lacs per House )
1	Sawai Madhopur	4	5.93	5.52
2	Dausa	9	21.04	13.50
3	Kota 61		99.35	82.52
Total		74	126.50	101.55

#### Average House Cost : 1.71 Lakh



### **Glimpses of AHP Projects- under progress**




### AHP Project- Anganwa, Jodhpur





### **AHP Project – Balotra (Barmer)**





### AHP Project – (Mohan Lal Sukhadia Scheme Block – D & Block – G), Kota



## AHP Project - Prem Nagar, Kota





### AHP – Falna (Pali)











